# PROTECTA<sup>®</sup> FR BOARD as partition wall TECHNICAL DATA SHEET

# **())** Protecta

#### Table of Contents

General Product Description	page 1
Properties & Precautions	page 1
Fire Sealing Service Penetrations	page 1
Emission Data (indoor air quality)	page 1
Detail Drawing for EI 60 (E 90) Partition Wall	page 2
Detail Drawing for EI 30 (E 30) Partition Wall	page 3
Sound Insulation	page 4
Air Permeability	page 4
Technical Data	page 4
Test Standards	

### **General Product Description**


Protecta<sup>®</sup> FR Board is ideal as a fast assembly non-load bearing partition wall system where the objective is to prevent spread of fire and smoke by dividing areas into separate fire compartments. Protecta<sup>®</sup> FR Board will also provide acoustic sound insulation as separating walls.

Protecta® FR Board can be used as a stand-alone partition wall in areas where access is limited e.g. lofts and technical rooms, or as an insulation inside plasterboard or wood based particle board walls, increasing the fire classification with reduced wall thickness.

Protecta® FR Board consists of a high density stone wool core, over-coated with Protecta® FR Coating. The top coating provides additional protection by significantly reducing the permeability of the stone wool core and prevents the passage of hot gases, thus reducing the temperature rise on the unexposed side and reducing heat conduction through the wall.

### **Properties & Precautions**

- Protecta<sup>®</sup> FR Board as a stand-alone partition wall is ideal in areas with restricted access, such as fire compartments in lofts, fire rated walls in technical rooms, separating culverts into fire zones, and similar
- Protecta® FR Board as an insulation inside drywalls is ideal to gain extra floor space through maximizing fire performance with limited wall thickness (please refer to the ETA for details)
- Protecta<sup>®</sup> FR Board as a stand-alone partition wall can be installed with access from only one side
- Simple and very quick to install using timber studs, and in some cases there is no need for head and base tracks, or outer studs
- Maximum allowed distance between studs is 1.32 m, reducing labour and material costs
- May be used in unlimited lengths, with heights up to 4 m, against a variety of abutting constructions
- Protecta  $^{\otimes}$  FR Board resists UV, humidity and frost, tested to durability class  $Y_1$
- Very easy to retrofit after installation with simple tools such as knife and saw
- Halogen free with added fungicides
- Protecta<sup>®</sup> FR Board can be supplied with a smooth surface
- Protecta<sup>®</sup> FR Board as a stand-alone partition wall is not suitable in public areas



### **Fire Sealing Service Penetrations**

Protecta® FR Board is classified for fire sealing a wide range of different types of service penetrations. Please refer to the Installation Instructions, using only solutions for single 50 mm boards in drywalls. Minimum distance from service penetrations to timber studs or plates should be 100 mm. The fire classification for the partition wall will be limited to the classification of the service penetration(s) given in the Installation Instructions.

# Emission Data (indoor air quality)

Regulation or Protocol	Conclusion
French VOC Regulation	Pass/A+
Italian Regulation (public procurement)	Pass
German AgBB (2021)/ABG (2022)	Pass
Belgian Regulation	Pass
Blue Angel (DE-UZ 123)	Pass
BREEAM-International	Pass/Exemplary Level
BREEAM UK	Pass/Exemplary Level
BREEEAM NL	Pass/Exemplary Level
BREEAM-NOR	Pass/Exemplary Level
Finnish M1 Classification	Pass/M1
SINTEF	Pass
Byggvarubedömningen	Pass
DICL	Pass/Emission Class 1
ECOproduct	Pass/Very Low Emitting
WELL (EU)	Pass
LEED-EU (v4.1) BETA	Pass

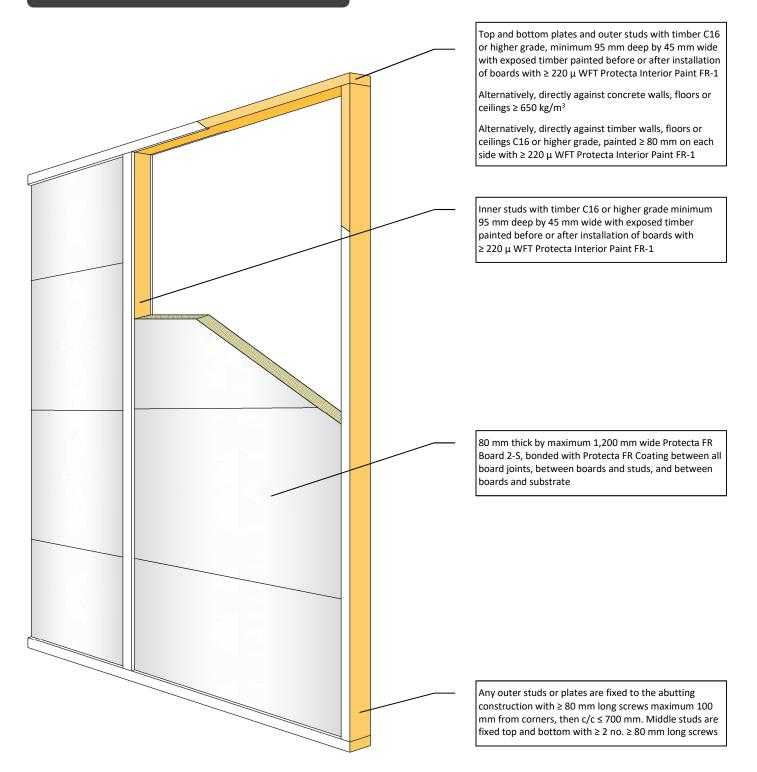
Protecta<sup>®</sup> FR Board has been tested by Normec Product Testing; reports available upon request.

As a part of our policy of on-going product development and testing, we reserve the right to modify, alter or change product specifications without giving notice. All information contained in this document is given in good faith and is provided for guidance only. Any drawings provided are for illustrative purposes only. As Polyseam has no control over the methods or competence of installation and of prevailing site conditions, no warranties, expressed or implied, are intended to be given as to the actual performance of the product mentioned or referred to herein and no liability whatsover will be accepted for any loss, damage or injury arising from the use of the information given.





### Detail Drawing for EI 60 (E 90) Partition Wall



As a part of our policy of on-going product development and testing, we reserve the right to modify, alter or change product specifications without giving notice. All information contained in this document is given in good faith and is provided for guidance only. Any drawings provided are for illustrative purposes only. As Polyseam has no control over the methods or competence of installation and of prevailing site conditions, no warranties, expressed or implied, are intended to be given as to the actual performance of the product mentioned or referred to herein and no liability whatsoever will be accepted for any loss, damage or injury arising from the use of the information given.

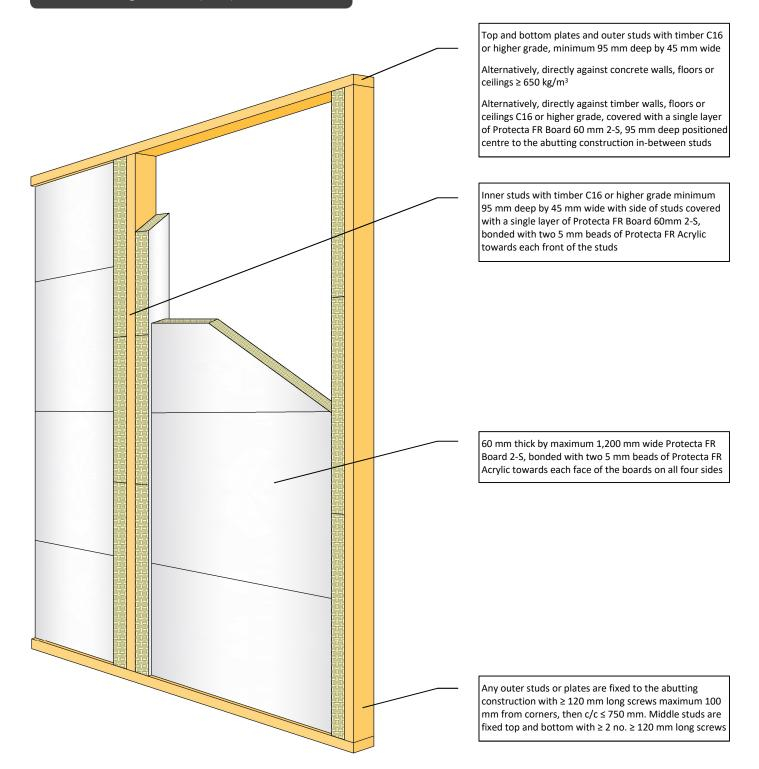


www.protecta.eu Polyseam Ltd 2 (4) 2023 8 22

# PROTECTA<sup>®</sup> FR BOARD as partition wall TECHNICAL DATA SHEET



### Detail Drawing for EI 30 (E 30) Partition Wall



As a part of our policy of on-going product development and testing, we reserve the right to modify, alter or change product specifications without giving notice. All information contained in this document is given in good faith and is provided for guidance only. Any drawings provided are for illustrative purposes only. As Polyseam has no control over the methods or competence of installation and of prevailing site conditions, no warranties, expressed or implied, are intended to be given as to the actual performance of the product mentioned or referred to herein and no liability whatsoever will be accepted for any loss, damage or injury ansing from the use of the information given.



WWW.protecta.eu Polyseam Ltd 3 (4) 2023 8 22

# PROTECTA<sup>®</sup> FR BOARD as partition wall TECHNICAL DATA SHEET



## Sound Insulation

Description	Sound reduction
60 mm FR Board 2-S as partition walls	Rw 29 dB
80 mm FR Board 2-S as partition walls	> Rw 29 dB
40 mm FR Board 2-S as insulation inside plasterboard walls	Rw 35 dB
40 mm FR Board 2-S as insulation inside wooden board walls	N/A

Protecta® FR Board has been tested at Warringtonfire Testing and Certification Ltd (UKAS accredited); according to EN ISO 10140-2:2010.

### Air Permeability

Positive Pressure (Pa)	Leakage (m <sup>3</sup> /h)	Negative Pressure (Pa)	Leakage (m <sup>3</sup> /h)
25	0.00	25	0.00
50	0.01	50	0.01
100	0.03	100	0.02
200	0.08	200	0.04
300	0.20	300	0.11
450	0.63	450	0.49
600	1.01	600	0.95

Protecta® FR Board has been tested at Warringtonfire Testing and Certification Ltd (UKAS accredited); according to EN 1026: 2016.

### Technical Data

	and ready to install	
FR Board is supplied coated and ready to install FR Coating is supplied in pails FR Acrylic is supplied in cartridges or foils Interior Paint FR-1 is supplied in pails		
FR Board (core): 160 kg/m <sup>3</sup> (150 – 170 kg/m <sup>3</sup> ) FR Coating: 1.30 – 1.40 kg/ltr FR Acrylic: 1.58 – 1.64 kg/ltr Interior Paint FR-1: 1.40 kg/ltr		
$Z_2$ - Internal conditions with humidity lower than 85 % R.H, excluding temperatures below 0 °C. If timber studs and plates are protected, this may be increased to Y <sub>1</sub> - Intended for use at temperatures below 0 °C with exposure to UV and humidity but no exposure to rain. Includes lower classes Y <sub>2</sub> , Z <sub>1</sub> and Z <sub>2</sub> .		
Adhesives used with the partition wall systems gain full bond strength normally 3 to 5 days, whilst the Interior Paint FR-1 is hard dry normally within 1.5 hours, all depending on temperature and humidity		
Class D-s1, d0 (with painted timber according to page 2)		
Low		
'mK		
FR Board - May be stored for a long period of time. To be stored in temperatures between +5 °C and +30 °C Interior Paint FR-1 - Up to 6 months when stored in cool dry well ventilated areas between +10 °C and +30 °C, with optimum of +20 °C and +25 °C Adhesives - Up to 12 months when stored in unopened containers under cool dry conditions between +10 °C and +30 °C		
If the partition wall is to be used in permanently humid areas, all materials within the wall design except the boards should be protected with Protecta® FR Coating. The partition wall is not suitable in public areas		
<ul> <li>- 30°C to + 80°C (with painted timber according to page 2)</li> </ul>		
For the FR Board and adhesives, +5 °C to +50 °C. For the Interior Paint FR-1, minimum +10 °C and humidity lower than 80 %		
Minimum 25 years if durability conditions are met. Minimum 12 years for the Interior Paint FR-1		
	For available Interior Paint e refer to our Colour Chart	
FR Board 60x600x1200 mm: 72 pcs per pallet FR Board 80x600x1200mm: 54 pcs per pallet		
C tition wall is to materials with ould be prote- tion wall is no: + 80°C (with p R Board and ar aint FR-1, mini 6 25 years if du 12 years for t face, green co suse colours p 60x600x1200	used in permanently humi ne wall design except the with Protecta® FR Coating table in public areas ed timber according to ives, +5 °C to +50 °C. For th n +10 °C and humidity lowe lity conditions are met. tterior Paint FR-1 For available Interior Paint e refer to our Colour Chart h: 72 pcs per pallet	

#### **Test Standards**

This Technical Data Sheet is based on the product's ETA issued in accordance with regulation (EU) No 305/2011 on the basis of EAD 210005-00-0505, tested to EN 1364-1 for non-load bearing partition walls in conjunction with EN 1363-1. The product hold the CE-mark for Europe.

As a part of our policy of on-going product development and testing, we reserve the right to modify, alter or change product specifications without giving notice. All information contained in this document is given in good faith and is provided for guidance only. Any drawings provided are for illustrative purposes only. As Polyseam has no control over the methods or competence of installation and of prevailing sile conditions, no warranties, expressed or implied, are intended to be given as to the actual performance of the product methodned to need to here and no liability whatsoever will be accepted for any loss, damage or injury arising from the use of the information given.

